# MARSILING PRIMARY SCHOOL





# English Language Curriculum Briefing For P1 Parents

Ms Yong Sze Leng (HOD/EL)

Mdm Lee Chun Hua (LH/EL)

*3 January 2024* 

## English Language Department



Mdm Lee Chun Hua Level Head English Language



Ms Yong Sze Leng Head-Of-Department English Language



Mr Mohd Ali Mirza Senior Teacher English Language



#### **English Language Department**

• Respect • Responsibility • Resilience • Integrity • Care • Excellence

#### Overview

#### 1. English Curriculum & Pedagogy for Primary 1

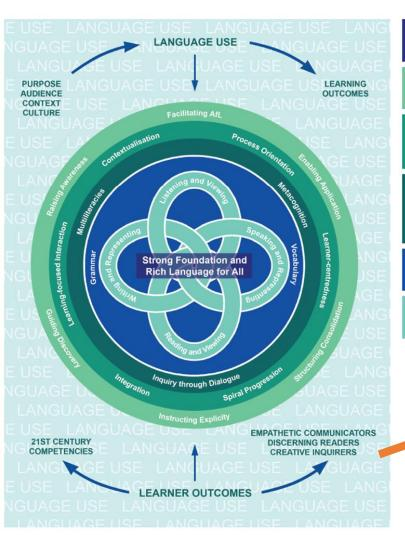
- Introduction Syllabus & STELLLAR
- 4 key skills and competencies in language acquisition
- Pedagogical approaches in STELLAR for Lower Block
- Learning Outcomes @ Primary 1

#### 1. English Language Acquisition & Parents' Support

- Key EL Programmes for Lower Primary Students
- Encouraging Reading in Our Children



#### **English Curriculum & Pedagogy**



Approach to EL Teaching and Learning

EL Teaching Processes (ACoLADE)

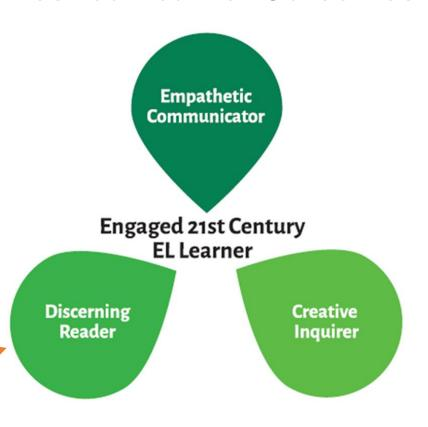
Principles of EL Teaching and Learning (CLLIPS)

Pedagogical Emphases (Multiliteracies, Metacognition, Inquiry through Dialogue)

Knowledge about Language

Receptive and Productive Skills

#### **Desired Learner Outcomes**



#### **English Curriculum & Pedagogy**

Students' language use is reflected in the following 6 areas of language learning:

Listening and Viewing
 Receptive

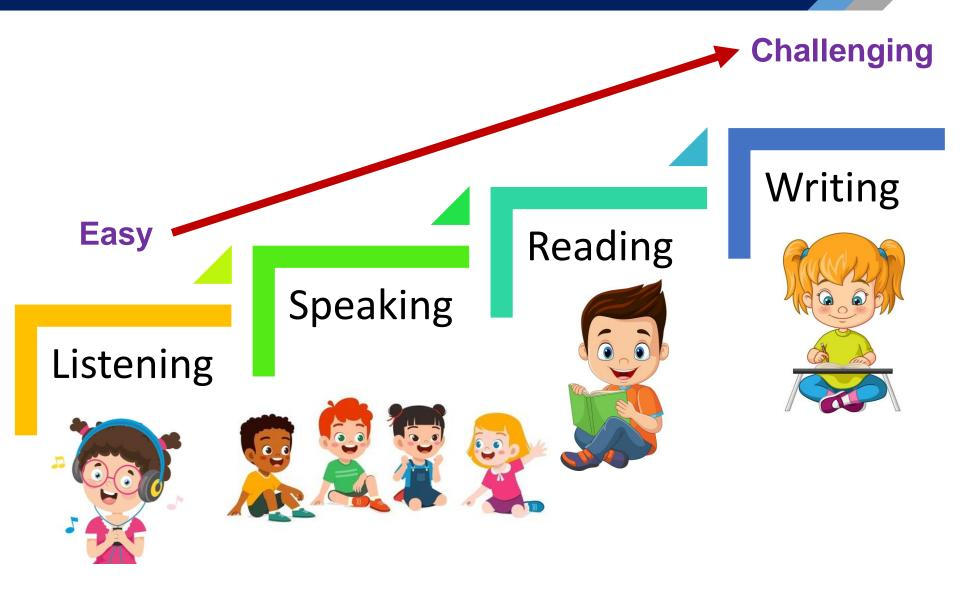
 Skills

 Speaking and Representing
 Writing and Representing
 Grammar
 Vocabulary

 Knowledge about

 language

#### Learning English is skill-based



#### **EL Curriculum & Pedagogy**

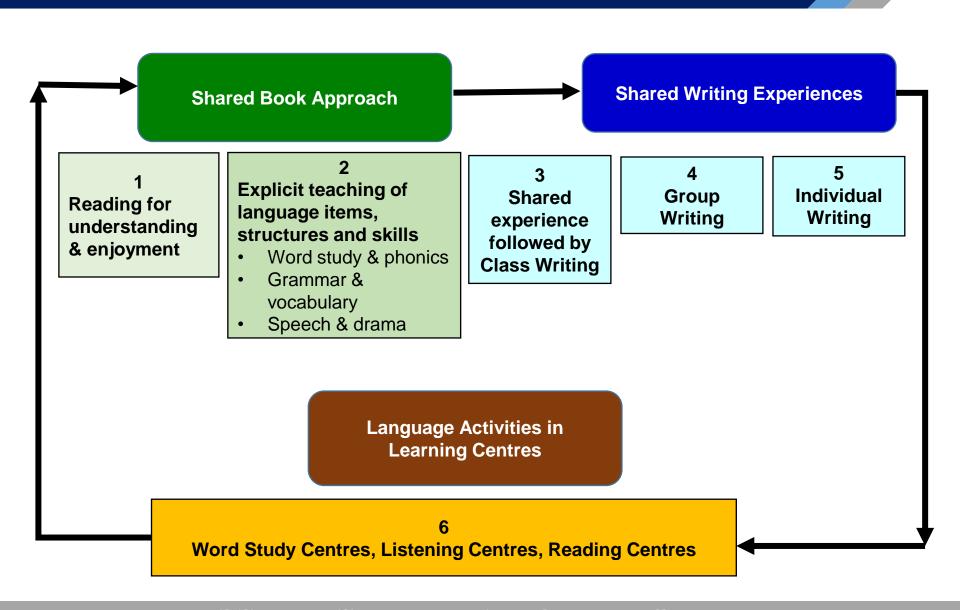
**STELLAR2.0** is a programme instruction to deliver the desired outcomes of EL Syllabus 2020.

It stands for STrategies for Teaching English Language Learning And Reading.

Children who love reading and have a strong foundation in English Language.



## STELLAR2.0@Lower Primary



• Respect • Responsibility • Resilience • Integrity • Care • Excellence

#### 8 Learning Outcomes @ Primary 1

#### Listening

1. Listen attentively and follow simple instructions.

#### **Speaking:**

- 1. Speak clearly to express their thoughts, feelings and ideas.
- 2. Follow communication etiquette such as taking turns, and using appropriate eye contact and volume in conversations or discussions.

#### **Reading:**

- 1. Demonstrate basic word recognitions skills (eg know the letters of the alphabet; able to pronounce words accurately.
- 2. Read aloud P1 texts with accuracy, fluency and expression.
- 3. Understand P1 texts and are able to identify simple aspects of fiction.

#### Writing:

- 1. Demonstrate writing readiness and handwriting skills such as letter formation, placement, sizing and spacing.
- 2. Write a simple paragraph of at least 3 sentences to recount appropriately sequenced events.

#### **Learning Outcomes @ Primary 1**

Learning Outcome (Reading): Demonstrate basic word recognitions skills (eg know the letters of the alphabet; able to pronounce words accurately.

#### Sight Words Level 1

Name:	Class: P

Tick ( $\sqrt{ }$ ) the words read correctly.

Total number of words: 40

**B**:Buddy support **P**:Parent support

	В	Р		В	Р		В	Р		В	Р		В	Р
а			I			is			to			up		
it			go			in			me			we		
my			the			one			big			you		
can			not			and			for			see		
two			run			red			play			look		

Students will be assessed based on his / her ability to recognise the words given in the list. The following qualitative descriptors will be assigned to the student depending on his/ her proficiency.

**Beginning** 

**Developing** 

**Competent** 


**Accomplished** 


\* Parents will be able to view child's performance on the performance task sheets and report book.

#### Learning Outcomes @ Primary 1

#### **Learning Outcome (Writing):**

Demonstrate writing readiness and handwriting skills such as letter formation, placement, sizing and spacing.









- How you can support your child
- Resources that you can access

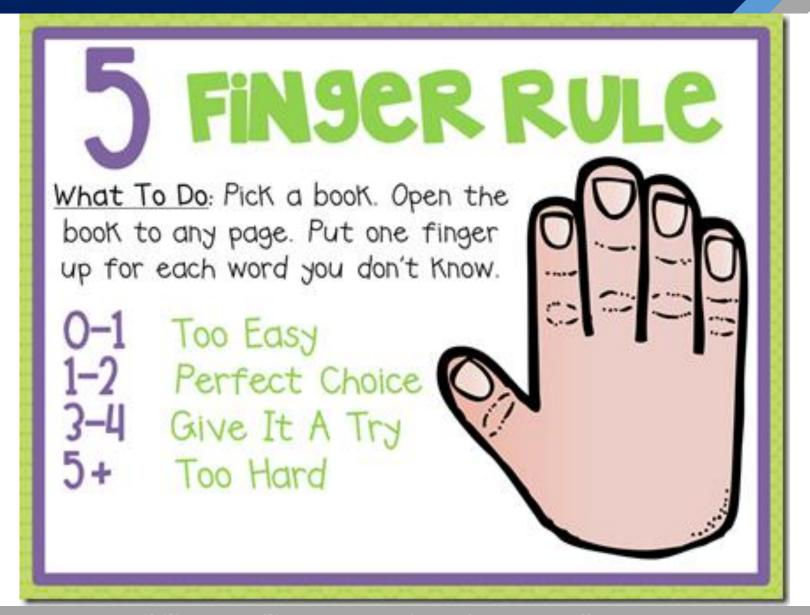
- 1. Prepare all the books and learning materials that are required.
- STELLAR Handwriting
- Spelling Exercise Book
- 1 Jotter Book (Reading Journal)
- 1 EL File
- 1 Storybook (for Morning Assembly Silent Reading)

#### 2. Build a love for reading. : )

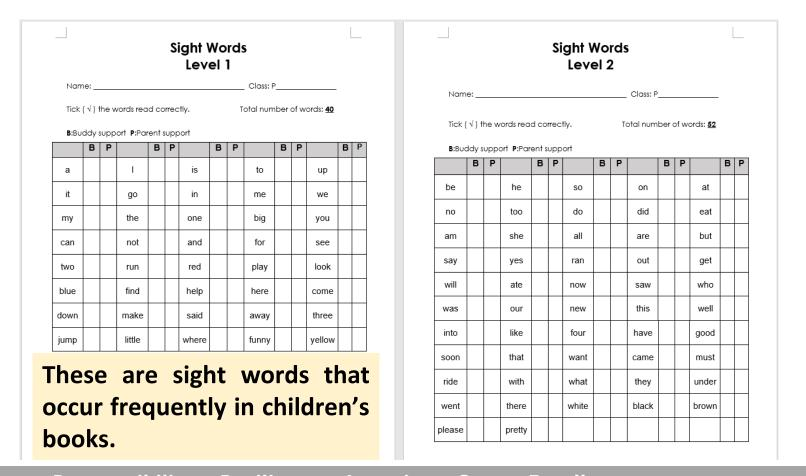
- Start them young;
- Building an environment conducive for reading access to books, NLB membership, NLB app and Libby app;
- Helping them to find the right book (i.e. How do we help them pick the right book?)

= Just Right

## How to select the right books?



3. Structure time at home to revise work done in English Language Class. Dolch Word List (Sight words) will be given in Term 1.



- 3. Structure time at home to revise work done in English Language Class.
- Spelling begins in Term 2.
- EL spelling will be conducted on every Tuesday.





Tips for Stress-Free Spelling

## **Syllabication**

Syllabication involves breaking apart words into syllables in order to read the words accurately.







Tips for Stress-Free Spelling

#### Recognise the Pattern

 Identifying patterns in spelling helps children gain the confidence to build vocabulary and reading skills.

catcakebatbakematbake



Recognise the pattern




Practise and play lots of spelling 'games' on SLS

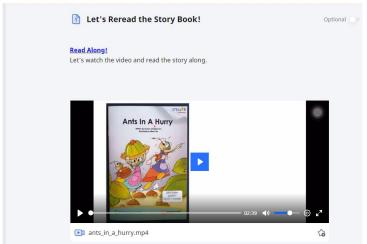


Tips for Stress-Free Spelling

## Practise and Play Spelling 'Games' on SLS

The SLS package is usually assigned from Thursday onwards so that students have time to practise over the weekend before.







• Respect • Responsibility • Resilience • Integrity • Care • Excellence

## Practise and Play Spelling 'Games' on SLS

Let's play a quick game with a resource prepared by our teachers. Pick a game to try. You have 3 minutes.



Game 1
Word Search



Game 2 Anagram



Recognise the pattern



Practise and play lots of spelling 'games' on SLS

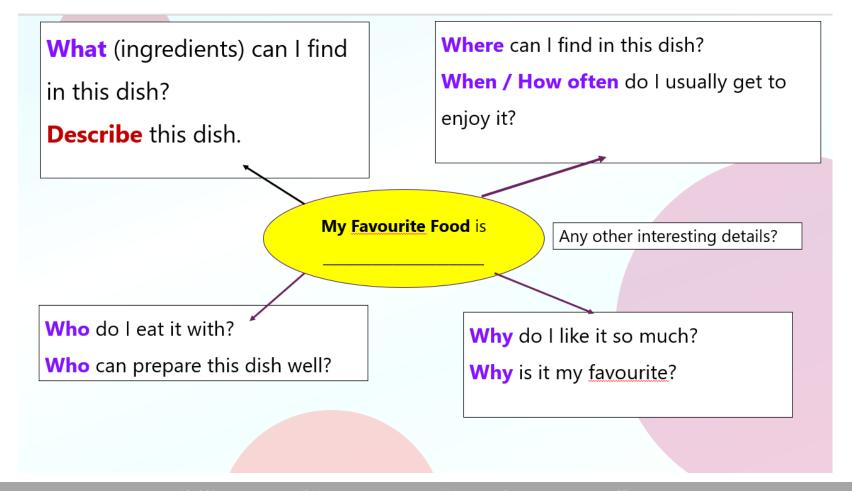


Tips for Stress-Free Spelling

#### Look-Say-Cover-Write-Check

Name:		Date:		
<u>-₹</u> +	Look →	Say Cov	ver Write	Check
Picture	Word	1 <sup>st</sup> try	2 <sup>nd</sup> try	3 <sup>rd</sup> try
	drinks			
	gobbles			
	running			
	sitting			
	playing			
	laying			

4. Encourage your child to share their thoughts, hobbies and favourite things using 5W1H (i.e.).







# **Primary 1 Programmes**

Key EL Programmes to Support Language Acquisition

#### Primary 1 & 2 Programmes



P1 Choral Reading P2 Readers' Theatre



Sustained Silent Reading, Lower Primary Graded Readers, Online Reading Programme, KidsREAD

#### **EL Fiesta**






## Joy of Learning



## Any Questions?

#### For EL matters, you may contact us via e-mail:

yong\_sze\_leng@schools.gov.sg lee\_chun\_hua@schools.gov.sg



Let's work together in the next 6 years to bring out the best in your child!

# MARSILING PRIMARY SCHOOL



# **Thank You**

#teamMPS

